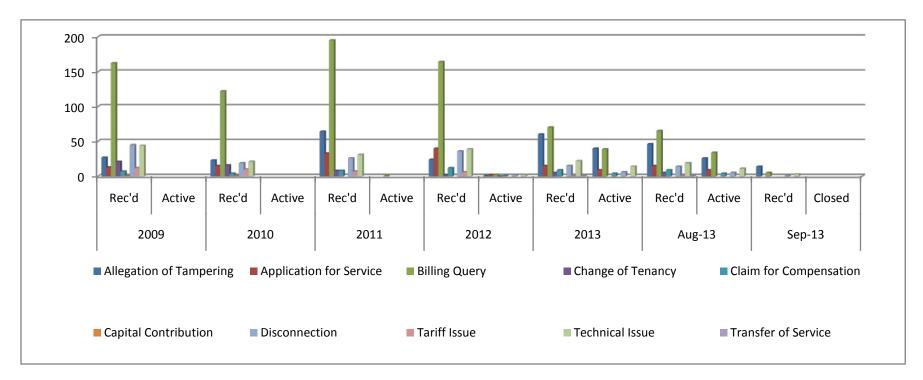
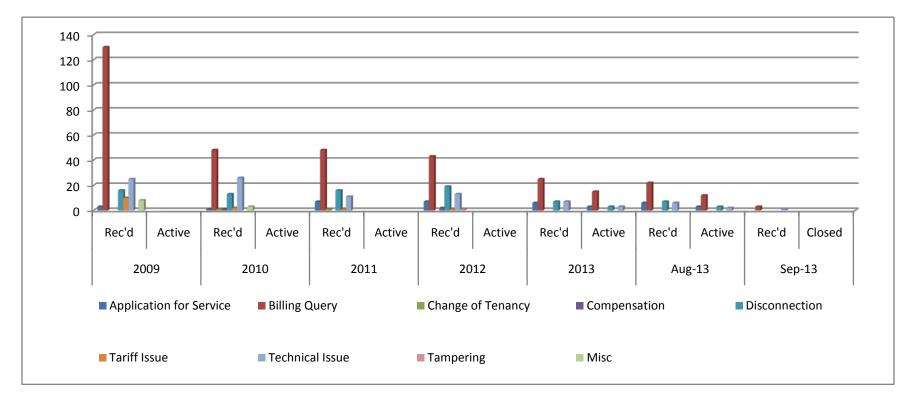
Complaint Category	20	009	2010		2011		2012		2013		Aug-13		Sep-13	
	Rec'd	Active	Rec'd	Active	Rec'd	Closed								
Allegation of Tampering	27		23		64		24	1	60	40	46	26	14	
Application for Service	13		15		33		40	2	15	9	15	9		
Billing Query	162		122		195	1	164	2	70	39	65	34	5	
Change of Tenancy	21		16		8		2	0	5		5			
Claim for Compensation	7		4		8		12	1	9	4	9	4		
Capital Contribution	1		1											
Disconnection	45		19		26		36	2	15	6	14	5	1	
Tariff Issue	12		10		7		6		1		1			
Technical Issue	44		21		31		39	2	22	14	19	11	3	
Transfer of Service									1		1			
TOTAL	332	0	231		372	1	323	10	198	112	175	89	23	

Complaint against GPL



Complaint against GWI

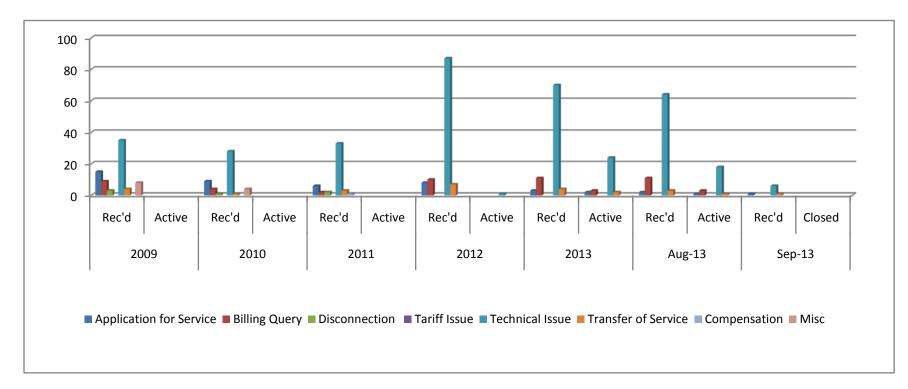
Complaint Category	20	009	2010		2011		2012		2013		Aug-13		Sep-13	
	Rec'd	Active	Rec'd	Active	Rec'd	Closed								
Application for Service	3		1		7		7		6	3	6	3		
Billing Query	130		48		48		43		25	15	22	12	3	
Change of Tenancy			1		1									
Compensation			1				2							
Disconnection	16		13		16		19		7	3	7	3		
Tariff Issue	10		2		1		1							
Technical Issue	25		26		11		13		7	3	6	2	1	
Tampering							1							
Misc	8		3											
TOTAL	192		95		84		86		45	24	41	20	4	



Graph Showing Complaint against GWI

Complaint against GTT

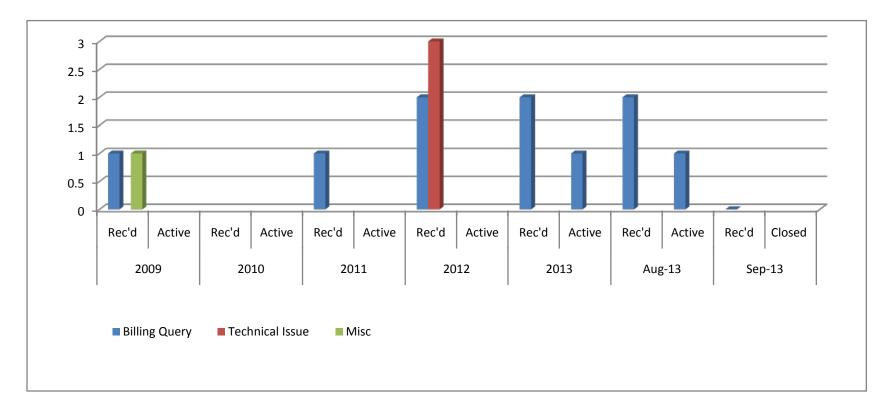
Complaint Category	20	009	2010		2011		2012		2013		Aug-13		Sep-13	
	Rec'd	Active	Rec'd	Active	Rec'd	Closed								
Application for Service	15		9		6		8		3	2	2	1	1	
Billing Query	9		4		2		10		11	3	11	3		
Disconnection	3		1		2									
Tariff Issue														
Technical Issue	35		28		33		87	1	70	24	64	18	6	
Transfer of Service	4		1		3		7		4	2	3	1	1	
Compensation					1									
Misc	8		4											
TOTAL	74		47		47		112	1	88	31	80	23	8	



Graph Showing Complaint against GT&T

Complaint against Digicel

Complaint Category	2009		2010		2011		2012		2013		Aug-13		Sep-13	
	Rec'd	Active	Rec'd	Active	Rec'd	Closed								
Billing Query	1				1		2		2	1	2	1	0	
Technical Issue							3							
Misc	1													
TOTAL	2				1		5		2	1	2	1	0	



Graph Showing Complaint against DIGICEL

Total Complaints

Received

Utilities	2009		2010		2011		2012		2013		Aug-13		Sep-13	
	Rec'd	Active	Rec'd	Active	Rec'd	Closed								
GPL	332		231		372	1	323	10	198	112	175	89	23	
GWI	192		95		84		86		45	24	41	20	4	
GTT	74		47		47		112	1	88	31	80	23	8	
DIGICEL	2				1		5		2	1	2	1		
TOTAL	600		373		504	1	526	11	333	168	298	133	35	

